# **DATASHEET**





# **effi**FLEX-HSI

Hyperspectral VIS-NIR LED bar light

# PART NUMBER KEY

#### STANDARD VERSION

EFFI-FLEX-HSI -	XXXX -	ww -	PP
	Optical Length (mm)	Window	Lens position
	100	TR (Transparent)	<b>PO</b> (90°)
	200	SD (Semi-diffuse)	<b>P1</b> (45°)
	300	<b>OP</b> (Opaline)	<b>P2</b> (25°)
	All 100mm		<b>P3</b> (10°)
	2900		

# **AVAILABLE OPTIONS: REFERENCES**

OPTICS						
Polarizer accessory	EFFI-FLEX-HSI-XXXX <b>-TR</b> -PP <b>-POL-NIR-90°</b> (Cf. page 5)					
Linescan accessory	EFFI-FLEX-HSI-XXXX-TR-P3-LS (Cf. annexe line scan solutions page 14)					
Cylindrical lens Version	EFFI-FLEX-HSI-XXXX-TR-P1-LS-CYL (Cf. annexe line scan solutions page 14)					
Extended spectrum version	EFFI-FLEX-HSI-X2-XXXX-910-970-WW-PP-ELS-UUU (Cf. annexe page 12)					
(400-1000nm)	X2: twice more LEDs. / ELS: AIC version only / UUU: adjustment range of the AIC (24V, 10V or 5V)					
ELECTRONICS						
AIG Mania	EFFI-FLEX-HSI-XXXX-WW-PP <b>-ELS-VVV-UUU</b>					
AIC Version	<b>VVV</b> : Max LED current, standard at 350mA / <b>UUU</b> : adjustment range of the AIC (24V, 10V or 5V)					
(Analog Intensity Control)	ELS-IN Version: Inverse version (Intensity max @0V instead of 24V)					
NPN trigger Version	EFFI-FLEX-HSI-XXXX-WW-PP <b>-NPN</b>					
Kit with diffusers	EFFI-FLEX-HSI-XXXX <b>-KIT</b>					
MECHANIC						
IP67 Version	Please refer to the <b>EFFI-Flex-CPT</b> documentation.					
IP69K Version	Please refer to the <b>EFFI-Flex-IP69K</b> documentation.					
Longer length	Up to 6 meters. Please contact Effilux.					

# TECHNICAL SPECIFICATIONS

•			
101		ШСІ	
II L	. L /\ =	· M D I	

Illumination Mode	Strobe or Continuous
Spectrum	400-900nm (standard version) / 400-1000 nm (extended spectrum version)  Custom spectrum available upon request. Please contact Effilux.
Power Supply	24V DC +/- 10%
Power Consumption	Depends on the size (Cf. page 6)
Connector	M12 - 5pins or M12 Power (T-Coded) - 4pins (depending on the power consumption)
Driver version	AutoStrobe (Analog Intensity Control (AIC) available in option)
Response Time	Rising: 15µs / Falling: 10µs
Max duty cycle	30 % in AutoStrobe mode
Input signal	PNP trigger input: Light ON: from 5V to 24V / Max. signal consumption: 1mA
Weight	Weight (in kg) = $0.1 + 0.3 \times \text{Optical length}$ (in mm)
Dimensions	51mm x 49mm x (Length = Optical length + 35mm) (Cf. page xx)
Material	Device body: Aluminium wallow / Window: PMMA
Fastener	One T-slot on the back for 8mm T-nut (M6 recommended), and one slot on the side for M6 hex nut
IP rating	IP5X (IP67 and IP69K versions available)
Working temperature	0°C to 50°C
Heating time	Spectral stability is reached after an hour of operation at ambient temperature (25°C)
Regulations	CE - RoHS - REACH - WEEE - IEC 62471 - China RoHS
Country of Origin	France

# OPTICAL SPECIFICATONS - STANDARD VERSION


#### MANY POSSIBLE CONFIGURATIONS IN JUST ONE LIGHT

#### **Diffusers**









Depending on the uniformity needed for the application, the user can easily change the diffuser to one that fulfills the application requirements.

Change your configuration by hand

#### Lens position

The EFFI-Flex-HSI offers flexible lens positioning to control the beam angle. The user can adjust it by himself: the angle can be widened by moving the lens closer to the LEDs or narrowed by moving the lens further away from the LEDs.







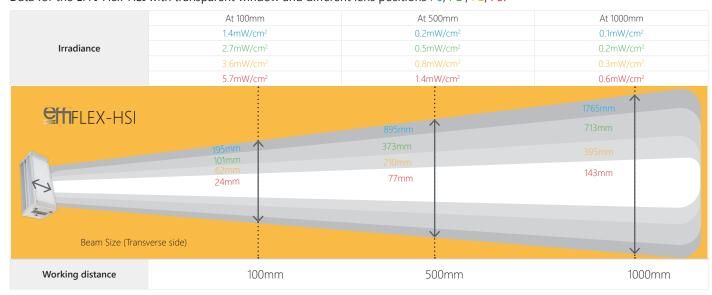




Change your configuration by hand.

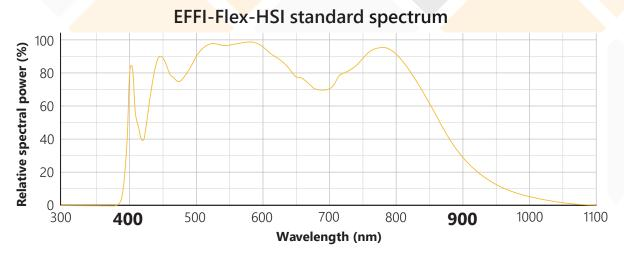
## **Optical impact**

Data for the EFFI-Flex-HSI with transparent window and different lens positions P0, P1, P2, P3.



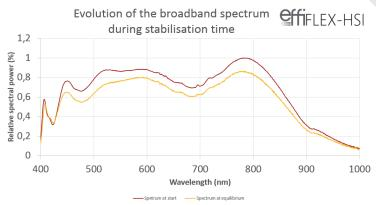
Optical power ratio for the different windows (In lens position P2 and at working = distance 400mm)								
Tranparent window	Semi-diffuse window	Opaline window						
100%	85%	15%						

#### **SPECTRUM**



The EFFI-Flex-HSI requires time to stabilize his spectral emission. Please note that during this stabilization, the spectral power may decrease by maximum 15%.

At ambiant temperature 25°C, in continuous mode this stability is reached an hour after switching on the product.



#### **OPTION: POLARIZER ACCESSORY**

Using polarizers, on the Effilux light and on the camera, it is possible to eliminate glare from your workpiece making it easier to acquire a suitable image for the application.

The user can insert directly the polarizer inside the EFFI-Flex-HSI, under the window.



Without polarizer



With polarize



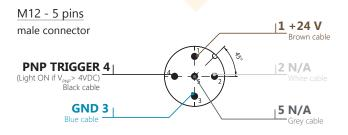
#### **Important notes:**

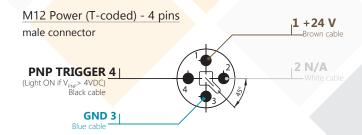
- With the EFFI-Flex-HSI, it is necessary to use a VIS-NIR polarizer (Ref: EFFO-FLEX-POL-XXX-NIR-90°).
- The polarization is optimal with a transparent window, the use of diffuser can depolarize the light.

## **ELECTRONICAL SPECIFICATIONS - STANDARD VERSION**

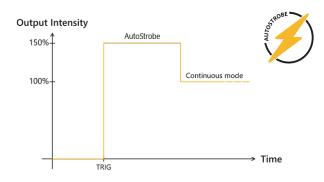
#### WIRING LAYOUT - STANDARD VERSION

The EFFI-Flex-HSI requires 24V DC input power. Note the trigger pin needs to be connected either to the 24V DC signal for Continuous mode or to a PNP Trigger signal for AutoStrobe mode.





#### **AUTOSTROBE FEATURE**



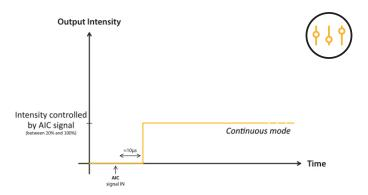
The integrated driver with AutoStrobe feature allows for 150% increased intensity while being strobed when compared to continuous mode. Strobing time lasts for 2 secondes.

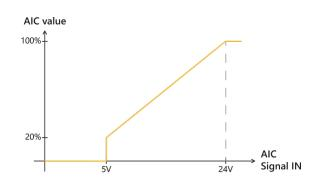
Respect a duty cycle of 30% in strobe mode.

Response time							
Rising time	15µs						
Falling time	10μs						

#### **OPTION DRIVER ELS: AIC VERSION**

The standard product (AutoStrobe) is not dimmable, EFFILUX offers an alternative electronic configuration suitable for continuous use and linear applications. This ELS driver version allows you to adjust the light intensity of the product according to the input signal: AIC Version (Analog Intensity Control).





The wiring layout of the AIC version is similar to the standard wiring layout. The signal input (PNP trigger in the standard version) has to be replaced by the Analog Intensity Control signal in order to adjust the light intensity.

# **ELECTRONICAL SPECIFICATIONS - STANDARD VERSION**

#### POWER CONSUMPTION AND CONNECTOR TYPE

Depending on power consumption, the EFFI-Flex-HSI has a standard M12 connector or an M12 Power connector. The exact power consumption of the product is always indicates on the product's stickers.

MAX POWER CONSUMPTION (STANDARD VERSION)																		
Optical Length XXXX (mn	า)	20	60	100	200	300	400	500	600	700	800	900	1000	1100	1200	1300	1400	
Standard AutoStrobe	P <sub>peak</sub>	5W	5W	15W	20W	25W	35W	45W	55W	65W	70W	80W	90W	100W	105W	115W	125W	
Version	P <sub>cw</sub>	2W	5W	8W	15W	20W	30W	35W	45W	50W	55W	60W	65W	70W	75W	85W	90W	
ELS350 Version		5W	5W	10W	15W	20W	30W	35W	40W	50W	55W	60W	70W	75W	80W	90W	95W	

M12	M12 Power
5 pins	4 pins

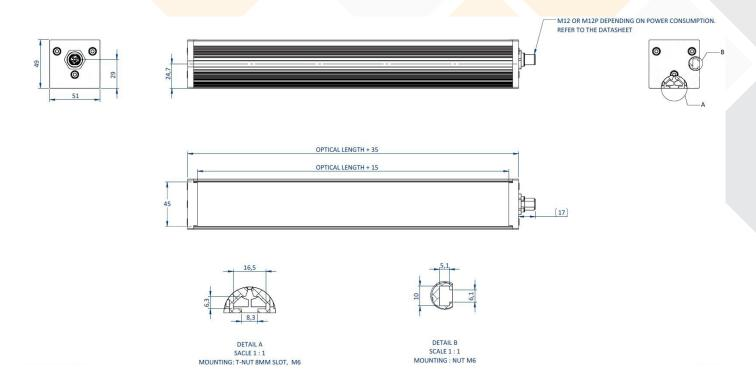
MAX POWER CONSUMPTION (STANDARD VERSION)																
Optical Length XXXX (mm	1)	1500	1600	1700	1800	1900	2000	2100	2200	2300	2400	2500	2600	2700	2800	2900
Standard AutoStrobe	P <sub>peak</sub>	135W	140W	150W	160W	170W	175W	185W	195W	205W	210W	220W	230W	240W	245W	255W
Version	P <sub>cw</sub>	95W	105W	110W	115W	120W	125W	135W	140W	145W	150W	160W	165W	170W	175W	180W
ELS350 Version		95W	105W	110W	115W	120W	125W	135W	140W	145W	150W	160W	165W	170W	175W	180W

 $P_{\mbox{\tiny peak}}$  is corresponding to the peak consumption during the autostrobe and  $P_{\mbox{\tiny cw}}$  is corresponding to the power consumption during the continuous mode, after the AutoStrobe.


M12	M12 Power
5 pins	4 pins

# MECHANICAL SPECIFICATIONS

#### **GENERAL DIMENSIONS**



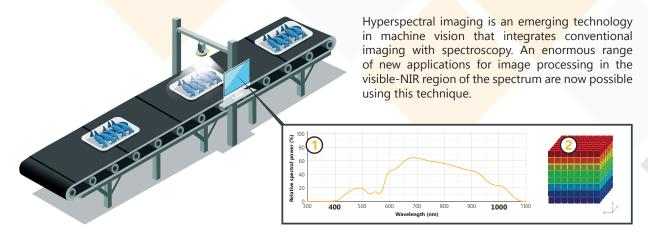
#### MECHANICAL VERSIONS OF THE EFFI-FLEX-HSI



	IP rating	"Openable" product	Water cooling available	Anti-dust conception	Food version
EFFI-Flex-HSI	IP50	$\bigcirc$	$\bigotimes$	$\bigotimes$	$\bigotimes$
EFFI-Flex-CPT-HSI	IP67	$\bigotimes$	$\bigcirc$	$\bigcirc$	$\bigotimes$
EFFI-Flex-IP69K-HSI	IP69K	$\bigotimes$	$\bigotimes$	$\bigcirc$	$\bigcirc$

Please, refer to the dedicated documentation of the EFFI-Flex-CPT and the EFFI-Flex-IP69K.

#### COLLECT MORE DATA WITH HYPERSPECTRAL IMAGING



Here an example of an application using Effilux HSI lighting for optical control on fishes.

HSI lightings coupled with hyperspectral cameras allow to access both spectral and spatial information at the same time (2: hyperspectral data cube). In this case, spectral signature (1) can be access in a rapid and efficient way to ensure the good quality of products.

#### HYPERSPECTRAL ILLUMINATION FOR A WIDE VARIETY OF DOMAINS

#### Some examples



Medical and pharmaceutical analysis



Waste sorting and recycling



Hyperspectral microscopy

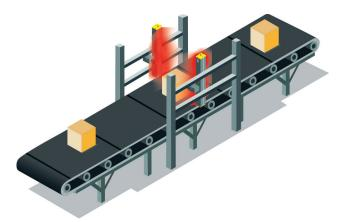


Food sorting and quality analysis



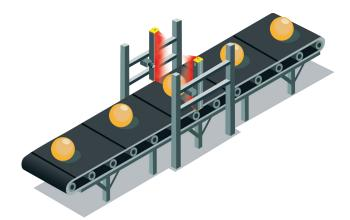
Defect inspections

### **SOLUTIONS FOR AREA SCAN AND LINE SCAN CAMERAS**



The EFFI-FLEX-HSI provides homogenous hyperspectral lighting, with various spot sizes for area scan camera applications.

The flexibility of the EFFI-FLEX-HSI makes it ideally suited for many fields of industrial applications (machine vison for quality control, pick and place, ...).



The EFFI-FLEX-HSI offers two solutions to obtain homogenous hyperspectral linear lighting. Those solutions have been design to perfectly fit line scan cameras needs in terms of illumination.

Equiped with the line scan optionvs, the EFFI-FLEX-HSI delivers ideal lighting to obtain high-resolution images of moving materials.

# **ACCESSORIES**

Please refer to the specific documentation for additional information on the accessories of the EFFI-Flex-HSI.



Transparent: EFFO-FLEX-TR-XXX\*
Semi-diffuse: EFFO-FLEX-SD-XXX\*
Opaline: EFFO-FLEX-OP-XXX\*



Polarizer:EFFO-FLEX-POL-XXX\*-NIR-90° Linescan: EFFO-FLEX-LS-XXX\*



2meters: EFFC-CAB-M12-FM-5-DD-L2 5meters: EFFC-CAB-M12-FM-5-DD-L5 10meters: EFFC-CAB-M12-FM-5-DD-L10



T-Nut Kit: EFFV-BOLT-0011 Pivot joint Kit: EFFM-1-002



Power supply: EFFI-PWR- ...

Compact power supply:

EFFI-SPWR-090W-24V-102-YY\*

\*XXX = number of LEDs (Optical length (mm) / 20)  ${\rm YY = type \ of \ outlet: \ UK, \ CH, \ EU, \ US}$ 

## **CUSTOMIZATIONS**







#### REGULATIONS

In accordance with machinery directive, the CE and UKCA marks indicate that the product complies with the relevent EU and UK legislation.

Please refer to the "General warnings & precautions for use" for detailed informations regarding standards and regulations.











## CONTACT INFORMATION

Please refer to the specific documentation (datasheet, user manual, drawing and general warnings & precautions for use) for complementary information.

Contents of this document are base on information available as of June-2021 and may be changed without prior notice.



EFFILUX 1, Rue de Terre Neuve Mini Parc du Verger - Bâtiment E 91940 Les Ulis - FRANCE

Tel: +33 9 72 38 17 80 Fax: +33 9 72 11 21 69 Mail: sales@effilux.fr

Copyright 2022 Effilux - All rights Reserved

# ANNEX - EXTENDED SPECTRUM VERSION - X2 VIS-NIR

#### THE FLEXIBILITY OF THE EFFI-FLEX WITH AN EXTENDED SPECTRUM



The **X2 VIS-NIR version** of the EFFI-Flex-HSI integrates two additionnal **NIR LEDs** (910nm and 970nm) offering an **extended spectrum** from 400 to 1000nm.

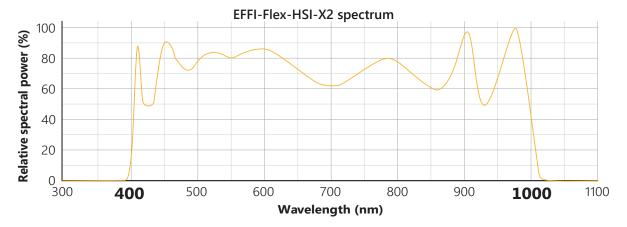
This version allows for independant control of each channel (Broadband White, 910nm and 970nm) in order to adapt the spectrum to your needs and to your camera sensitivity.

EFFI-FLEX-HSI	- X2	- XXXX	- 910-970	- WW	- PP	- ELS-UUU
	Doubled LED density	Optical Length (mm)	Additionnal IR LEDs	Window	Lens position	Range of the AIC:
		200		TR (Transparent)	P0 (90°)	ELS-24V
		300		SD (Semi-diffuse)	P1 (45°)	ELS- <b>10V</b>
		400		OP (Opaline)	P2 (25°)	ELS- <b>5V</b>
		All 100mm			P3 (10°)	
		1000				

#### STANDARD VERSION AND EXTENDED SPECTRUM VERSION COMPARISON

	Spectrum	Number of LEDs	AIC Version	AutoStrobe feature	Illuminance at XXm of working distance
EFFI-Flex-HSI	400-900 nm	5 LEDs per 100mm	$\bigcirc$	$\bigcirc$	XX meters
EFFI-Flex-HSI-X2 VIS-NIR	Extended spectrum 400-1000 nm	10 LEDs per 100mm	$\otimes$	$\bigotimes$	XX meters

#### **SPECTRUM**

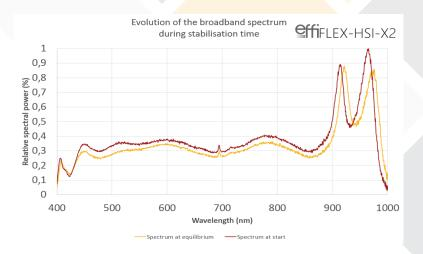


**Note:** This spectrum has been measured with adjusted NIR LEDs intensities in order to get a flat spectrum. If all channels are set to 100% intensity, the peaks at 910nm and 970nm are higher, helping to compensate for the camera's lack of sensitivity in the NIR range.

# ANNEX - EXTENDED SPECTRUM VERSION - X2 VIS-NIR

The EFFI-Flex-HSI requires time to stabilize his spectral emission. Please note that during this stabilization, the spectral power may decrease by maximum 10%.

At ambiant temperature 25°C, this stability is reached 35 minutes after switching on the product.

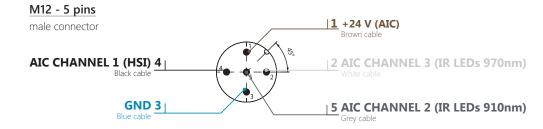


#### **ELECTRONICAL SPECIFICATION - X2 VIS-NIR VERSION**

#### Wiring Layout

The EFFI-Flex-HSI-X2 VIS-NIR requires 24V DC input power and is only compatible with the Analog Intensity Control version (AIC).

For specifications about the AIC version, please refer to the standard version (Cf. page 6).



#### Power consumption and Connector type

The EFFI-Flex-HSI-X2 VIS-NIR has a standard M12 connector (5 pins). The exact power consumption of the product is always indicates on the product's stickers.

MAX POWER CONSUMPTION (X2 VERSION)												
Optical Length XXXX (mm)	200	300	400	500	600	700	800	900				
Channel 1 (HSI)	15W	25W	30W	35W	45W	50W	55W	60W	For other optical length, please contact Effilux.			
Channel 2 (IR 910)	5W											
Channel 3 (IR 970)	5W											

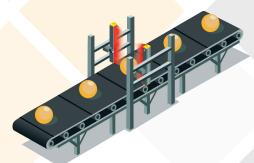
M12 5 pins

# ANNEX - LINE SCAN SOLUTIONS

#### HYPERSPECTRAL LINEAR LIGHTING

EFFILUX line scan options provide high uniformity linear lighting. Those options can be used in conjunction with line scan camera for short and long range line scan inspection applications.

Both standard and X2 version of the EFFI-Flex-HSI benfit from the two linescan options.



#### **OPTION: LINESCAN ACCESSORY**

With the lens in the upper position, the linescan accessory transforms the EFFI-Flex-HSI light into a uniform line light ideal for either brightfield or darkfield illumination.

The linescan accessory can be insert inside the EFFI-Flex-HSI by the user just under the window.

Additionnaly to the linescan accessory, the cylindrical lens is a specific optical system that will focus the light into a very bright line.

The cylindrical lens version of the EFFI-Flex-HSI is a specific product.





#### **Optical impact**



